

22-23 Climate Survey for Parents/Guardians

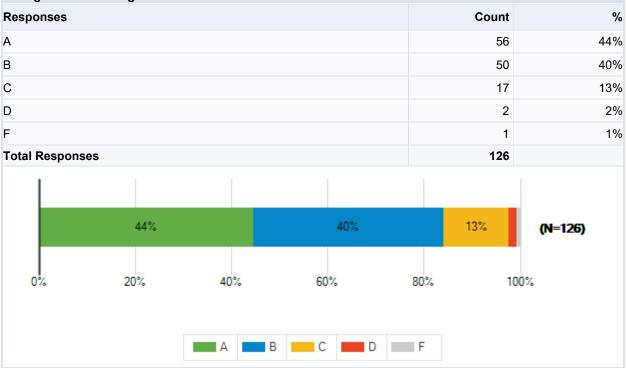
Survey Results

Morgan Elementary

Lamar Consolidated ISD February 1 - 22, 2023



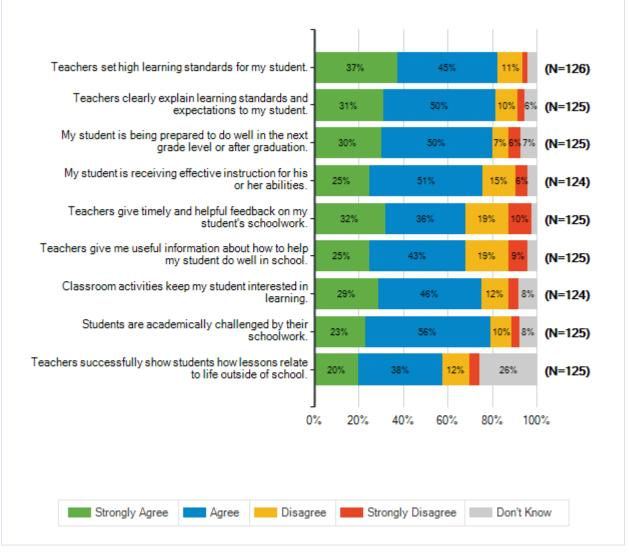
Students receive grades of A, B, C, D or F to report the quality of their work. What grade would you give the overall quality of the education at your student's school? On this scale, A represents outstanding, C is average and F is failing.



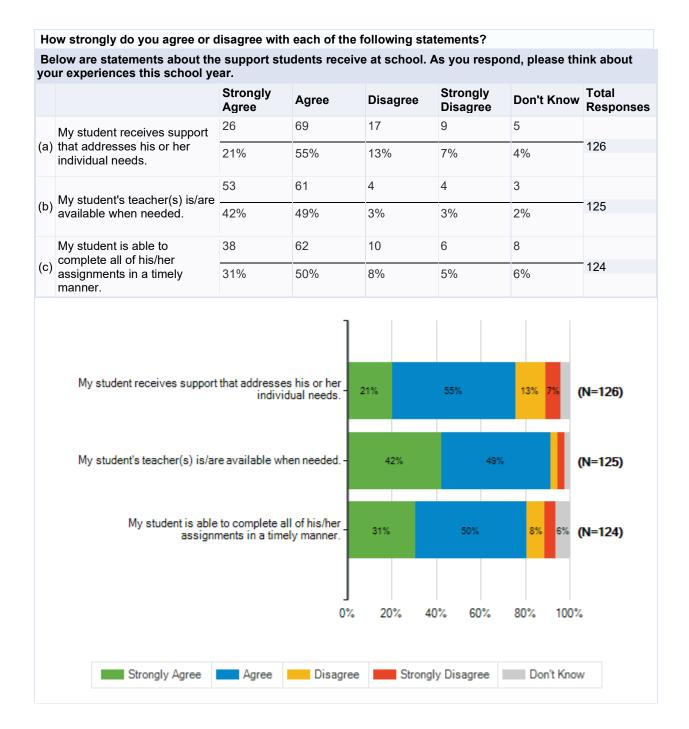
How strongly do you agree or disagree with each of the following statements?

Below are statements about the quality of education your student receives at this school. As you respond, please think about your experiences this school year.

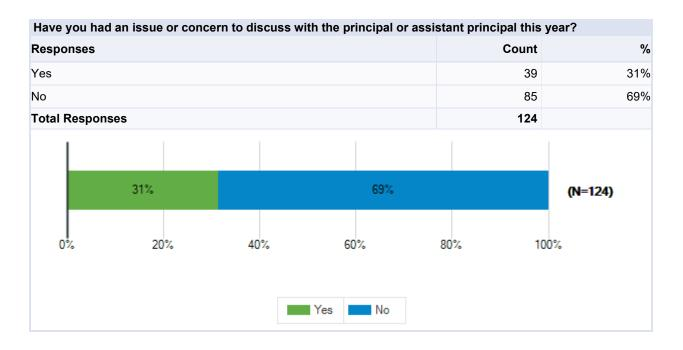
		Strongly Agree	Agree	Disagree	Strongly Disagree	Don't Know	Total Responses
	Teachers set high learning	47	57	14	3	5	
(a)	standards for my student.	37%	45%	11%	2%	4%	126
	Teachers clearly explain	39	63	12	4	7	
(b)	learning standards and expectations to my student.	31%	50%	10%	3%	6%	125
	My student is being prepared	38	62	9	7	9	
(c)	to do well in the next grade level or after graduation.	30%	50%	7%	6%	7%	125
	My student is receiving	31	63	18	7	5	
(d)	effective instruction for his or her abilities.	25%	51%	15%	6%	4%	124
	Teachers give timely and	40	45	24	13	3	
(e)	helpful feedback on my student's schoolwork.	32%	36%	19%	10%	2%	125
	Teachers give me useful	31	54	24	11	5	
(f)	information about how to help my student do well in school.	25%	43%	19%	9%	4%	125
	Classroom activities keep my	36	57	15	6	10	
(g)	student interested in learning.	29%	46%	12%	5%	8%	124
	Students are academically	29	70	12	4	10	
(h)	challenged by their schoolwork.	23%	56%	10%	3%	8%	125
	Teachers successfully show	25	47	15	6	32	
(i)	students how lessons relate to life outside of school.	20%	38%	12%	5%	26%	125



		Strongly Agree	Agree	Disagree	Strongly Disagree	Don't Know	Total Responses
	There is a teacher, counselor, or other staff member to	44	63	5	5	9	
(a)	whom my student can go to for help with a school problem.	35%	50%	4%	4%	7%	126
	There is a teacher, counselor, or other staff member to	40	57	7	5	16	
(b)	whom my student can go to for help with a personal problem.	32%	46%	6%	4%	13%	125
	Students receive the support they need to prepare for the	33	56	9	6	20	
(c)	next grade level/life after high school.	27%	45%	7%	5%	16%	124
	This school offers students a	15	46	33	10	20	
(d)	variety of extracurricular activities.	12%	37%	27%	8%	16%	124
	There is a teacher, counse to whom my student can go There is a teacher, counse	to for help wi	th a school - problem.	35%	50%	7% (N=126)
	There is a teacher, counse to whom my student can go to			32%	46%	<mark>6%</mark> 13% (N=125)
	Students receive the suppor the next grade le	t they need to evel/life after h	prepare for igh school.	27%	45%	7% 16% (N=124)
	This school o	ffers students extracurricula		12% 37%	27%	8% 16% (N=124)
			0%	. 20% 4	0% 60%	80% 100%	



		Strongly Agree	Agree	Disagree	Strongly Disagree	Don't Know	Total Responses
	The principal and assistant	45	53	14	5	9	
(a)	principal(s) make decisions that are in the best interests of all students.	36%	42%	11%	4%	7%	126
	The principal and assistant principal(s) clearly	38	46	16	8	17	
b)	communicate the school's goals for the upcoming school year.	30%	37%	13%	6%	14%	125
	The principal and assistant principal(s) are visible on	60	53	2	2	8	
c)	campus throughout the school day.	48%	42%	2%	2%	6%	125
	The principal and assistant	70	46	0	2	7	
d)	principal(s) are visible at school events.	56%	37%	0%	2%	6%	125
	decisions that are	in the best in	terests of all - students.	36%	42%	11% 7% (N=126)
	The principal and ass communicate the school	's goals for th	oal(s) clearly ne upcoming -	30%	37%	13% 6% 14% (N=125)
		:	school year.				
	The principal and assista on campus th	ent principal (s proughout the	s) are visible school day.	48%	42	% (N=125)
	The principal and assista	antprincipal(s at sc	s) are visible hool events.	56%		37% 6% (N=125)
			I				

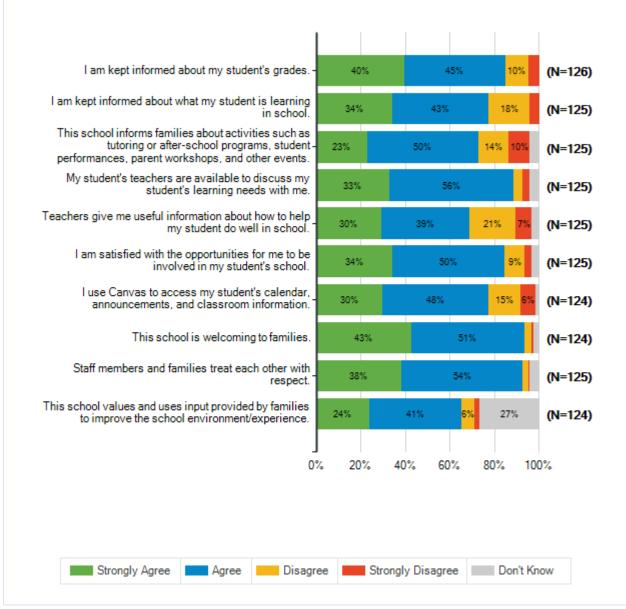


	bsp ien you have had an issue o	r concern to	o discuss wit	h a school ad	ministrator		
		Strongly Agree	Agree	Disagree	Strongly Disagree	Don't Know	Total Responses
	ha ar sha waa ayailahla ta	14	18	2	5	0	-
a)	he or she was available to talk to you.	36%	46%	5%	13%	0%	39
	he or she was courteous	14	16	4	5	0	
b)	and listened to your concerns.	36%	41%	10%	13%	0%	39
	he or she responded to	14	15	5	5	0	
c)	your concerns in a professional manner.	36%	38%	13%	13%	0%	39
	he or she resolved your	14	10	9	5	1	
d)	concerns.	36%	26%	23%	13%	3%	39
	he of she wa	as available it	Jiaik to you.	30%	40%	13% (N=39)
	he or she wa	as available to	otalk to you	36%	46%	13% (N=39)
	he or she was court	teous and liste	ened to your _ concerns.	36%	41%	10% 13% (N=39)
	he or she respon	ded to your co professio	oncerns in a onal manner.	36%	38%	13% 13% (N=39)
	he or sh	e resolved you	ur concerns	36%	26%	23% 13% (N=39)
] 0%	20% 4	40% 60%	80% 100%	•

How strongly do you agree or disagree with each of the following statements?

Below are statements about the relationship between you and your student's school. As you respond, please think about your experiences this school year.

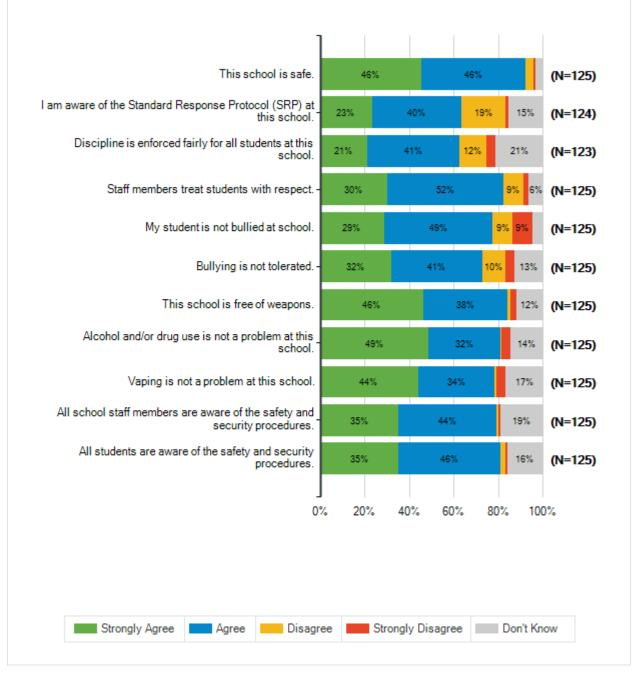
		Strongly Agree	Agree	Disagree	Strongly Disagree	Don't Know	Total Responses
	I am kept informed about my	50	57	13	6	0	
(a)	student's grades.	40%	45%	10%	5%	0%	126
	I am kept informed about	43	54	23	5	0	
(b)	what my student is learning in school.	34%	43%	18%	4%	0%	125
	This school informs families about activities such as tutoring or after-school	29	62	17	12	5	
(c)	programs, student performances, parent workshops, and other events.	23%	50%	14%	10%	4%	125
	My student's teachers are	41	70	5	4	5	
(d)	available to discuss my student's learning needs with me.	33%	56%	4%	3%	4%	125
	Teachers give me useful information about how to help my student do well in school.	37	49	26	9	4	
(e)		30%	39%	21%	7%	3%	125
	I am satisfied with the	43	63	11	4	4	
(f)	opportunities for me to be involved in my student's school.	34%	50%	9%	3%	3%	125
	I use Canvas to access my	37	59	18	8	2	
(g)	student's calendar, announcements, and classroom information.	30%	48%	15%	6%	2%	124
	This school is welcoming to	53	63	4	1	3	
(h)	families.	43%	51%	3%	1%	2%	124
		48	68	3	1	5	
(i)	Staff members and families treat each other with respect.	38%	54%	2%	1%	4%	125
	This school values and uses input provided by families to	30	51	7	3	33	
(j)	improve the school environment/experience.	24%	41%	6%	2%	27%	124



How strongly do you agree or disagree with each of the following statements?

Below are statements related to safety and behavior. As you respond, please think about your experiences this school year.

		Strongly Agree	Agree	Disagree	Strongly Disagree	Don't Know	Total Responses
		57	58	5	1	4	
(a)	This school is safe.	46%	46%	4%	1%	3%	125
	I am aware of the Standard	29	50	24	2	19	
(b)	Response Protocol (SRP) at this school.	23%	40%	19%	2%	15%	124
	Dissipling is optorood fairly for	26	51	15	5	26	
(c)	Discipline is enforced fairly for all students at this school.	21%	41%	12%	4%	21%	123
	Staff members treat students	38	65	11	3	8	
(d)	with respect.	30%	52%	9%	2%	6%	125
	My student is not bullied at	36	61	11	11	6	
(e)	school.	29%	49%	9%	9%	5%	125
		40	51	13	5	16	
(f)	Bullying is not tolerated.	32%	41%	10%	4%	13%	125
	This school is free of	58	47	2	3	15	
(g)	weapons.	46%	38%	2%	2%	12%	125
	Alcohol and/or drug use is not	61	40	1	5	18	
(h)	a problem at this school.	49%	32%	1%	4%	14%	125
	Vaping is not a problem at	55	43	1	5	21	
(i)	this school.	44%	34%	1%	4%	17%	125
	All school staff members are	44	55	1	1	24	
(j)	aware of the safety and security procedures.	35%	44%	1%	1%	19%	125
	All students are aware of the	44	57	3	1	20	
(k)	safety and security procedures.	35%	46%	2%	1%	16%	125



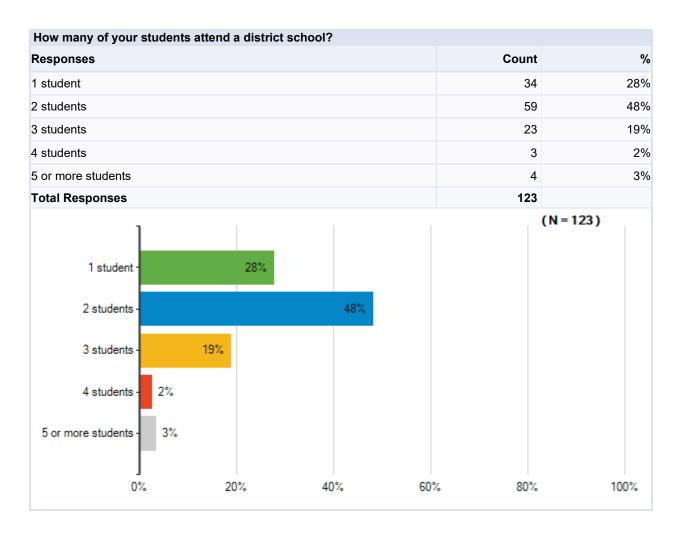
		Strongly Agree	Agree	Disagree	Strongly Disagree	Don't Know	Total Responses
		82	39	3	2	0	
a)	My student's school is clean.	65%	31%	2%	2%	0%	126
	My student has the resources	58	54	6	1	5	
5)	needed for classes.	47%	44%	5%	1%	4%	124
	My student's school is well- maintained, with working air	78	43	1	1	2	
c)	conditioning and heat, adequate lighting, and well- kept grounds.	62%	34%	1%	1%	2%	125
	My	student's sch	ool is clean	65%		31% (N=126)
	My student has the resou	irces needed	for classes	47%	44	%	N=124)
	My student's school is well- air conditioning and he	at, adequate		62%		34% (N=125)
			ر %0	20% 4	40% 60%	80% 100%	

Culture and ClimateThinking about Morgan Elementary , how strongly do you agree or disagree with each of the following statements?

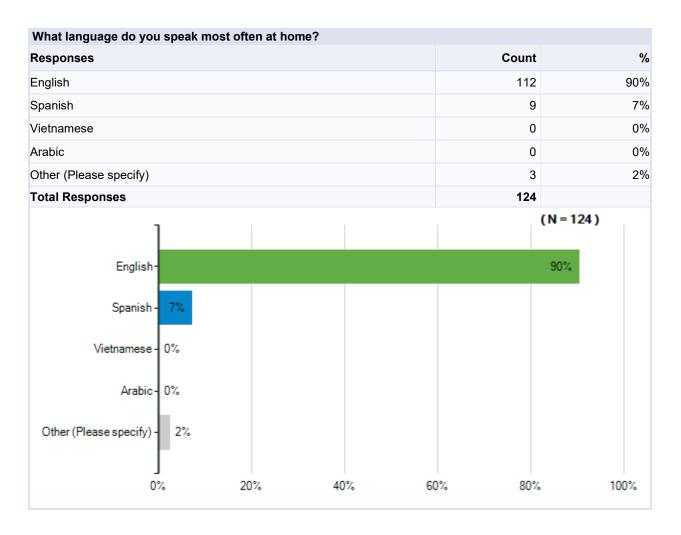
Culture and ClimateThinking about Morgan Elementary , how strongly do you agree or disagree with each of the following statements?

		Strongly Agree	Agree	Disagree	Strongly Disagree	Don't Know	Total Responses
	School leaders and staff at my student's school are	53	50	3	1	18	
(a)	welcoming to families of all cultures.	42%	40%	2%	1%	14%	125
	School leaders and staff at my student's school are	49	51	4	1	21	
(b)	welcoming to families of all economic backgrounds.	39%	40%	3%	1%	17%	126
	School leaders and staff at my student's school are	50	51	1	3	21	
c)	welcoming to families of all races/ethnicities.	40%	40%	1%	2%	17%	126
	School leaders and staff at my student's school are	50	43	5	1	27	
d)	welcoming to families of all religions.	40%	34%	4%	1%	21%	126
	School leaders and staff at my student's school are	44	47	0	2	33	
e)	welcoming to families who speak languages other than English.	35%	37%	0%	2%	26%	126
	School leaders and staff a welcoming	at my student's to families of a	school are Il cultures.	42%	40%	14%	N=125)
	School leaders and staff a welcoming	at my student's to families of a	school are Il cultures.	42%	40%	14%	N=125)
	School leaders and staff a welcoming to families of a	at my student's Il economic bao	school are ckgrounds.	39%	40%	17% (N=126)
	School leaders and staff a welcoming to famili	at my student's es of all races/e	school are ethnicities.	40%	40%	17%	N=126)
	School leaders and staff a welcoming	at my student's to families of al	school are Ireligions.	40%	34%	21%	N=126)
	School leaders and staff a welcoming to families who sp	at my student's beak languages	school are other than - English.	35%	37%	26%	N=126)
			J				
] 0%	20% 4	40% 60%	80% 100%	

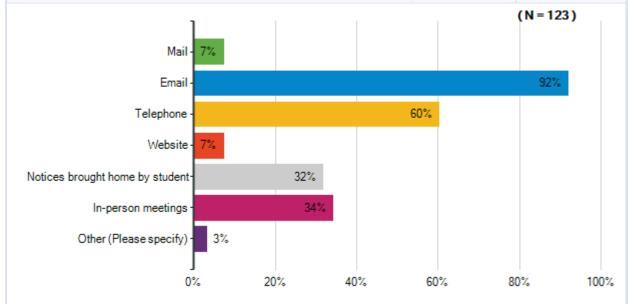
Responses			Count	%
Pre-Kindergarten			6	5%
Kindergarten			4	3%
Grade 1			13	119
Grade 2			20	17%
Grade 3			15	13%
Grade 4			23	19%
Grade 5			38	32%
Grade 6			0	0%
Grade 7			0	0%
Grade 8			0	0%
Grade 9			0	0%
Grade 10			0	0%
Grade 11			0	0%
Grade 12			1	19
Total Responses			120	
Pre-Kindergarten - 3% Kindergarten - 3% Grade 1 - 11% Grade 2 - 17% Grade 3 - 13% Grade 4 - 19% Grade 5 - 0% Grade 6 - 0% Grade 7 - 0% Grade 8 - 0% Grade 9 - 0% Grade 10 - 0% Grade 11 - 0%	32%		(N = 1	20)
Grade 12 - 1% 0% 20%	40%	60%	80%	100%



 Does vour student recei	ve any of the following services at this	school?		
		Yes	No	Total Response
		18	102	
(a) Special Education		15%	85%	120
		7	107	
b) English Language Lea	rner	6%	94%	114
		24	92	
(c) Gifted Education		21%	79%	116
		20	96	
(d) Disability Accommoda	tions (504 Plan)	17%	83%	116
	Special Education - 15%	85%		(N=120)
	Special Education- 15%	85%		(N=120)
	English Language Learner -5%	94%		(N=114)
	Gifted Education - 21%	79%		(N=116)
Disa	bility Accommodations (504 Plan)- 17%	83%		(N=116)
	0% 20%	60%	80% 1	00%
	Yes No			



What are the best ways for the school to communicate with you about	your student's edu	ucation?
Responses	Count	%
Mail	9	7%
Email	113	92%
Telephone	74	60%
Website	9	7%
Notices brought home by student	39	32%
In-person meetings	42	34%
Other (Please specify)	4	3%
Total Unique Responses	123	
Total Responses	290	



Note: Multiple answers per participant possible. Percentages added may exceed 100 since a participant may select more than one answer for this question.

Responses	Count	%
Email	83	68%
District All-Call system (Skylert)	3	2%
District website	5	4%
Facebook	8	7%
Twitter	0	0%
Notice brought home by student	10	8%
From another parent	0	0%
From a District employee	8	7%
Local news media (TV, radio, newspaper, website)	1	1%
Other (Please specify)	4	3%
Total Responses	122	
	68%	= 122)
Email - District All-Call system (Skylert) - 2%	68%	
District website-		
Facebook 7%		
Twitter- 0%		
Notice brought home by student-		
From another parent - 0%		
From a District employee- 7%		
Local news media (TV, radio, newspaper, website) - 1%		
Local news media (TV, radio, newspaper, website) - 1% Other (Please specify) - 3%		